# **SKE4-**Resistive Steam Humidifier Brochure





# SKE4 RESISTIVE STEAM HUMIDIFIER

The resistive heating elements of the SKE4 convert electrical energy to heat energy that is then transmitted to the surrounding water, raising the temperature to its boiling point, creating steam. The process allows mineral-free, odorless, sterile steam to be generated quickly with any water condition.

#### **Advantages**

The SKE4 humidifier generates mineral free, odorless, sterile steam without the replacement cost associated with electrode cylinders.

- Capacities from 6-300 lb/hr (2.7-136 kg/hr)
- Compartmentalized enclosure separates the plumbing, controls, and high-voltage sections
- Remove the stainless steel evaporation chamber quickly without tools (the heating elements and the steam hose remain fixed)
- Patent-pending water level detection system using 2 sensor technologies
- Patented Anti-Foaming Energy Conservation (AFEC) System
- Available with BACnet MS/TP or Modbus communication interface
- Optional ethernet module for BACnet IP or Modbus IP, and Web services
- Independent scheduling system for unit operation and drain cycle

#### **Evaporation Chamber**

#### **Evaporate water, not money!**

The Neptronic SKE4 humidifier includes a permanent, lightweight and reusable stainless steel chamber instead of a disposable plastic bottle that must be replaced at least once a year, resulting in thousands of dollars of savings. These savings will more than pay for the initial cost of the humidifier.



No tools required



No heavy lifting required



Disconnect the water inlet



Disengage the 2 clamps



Drop down evaporation chamber with rail-guided system

neptronic.com

# **System Overview**

#### **Patent-Pending Water Level Detection System**


- Self-cleaning and selfcalibrating sensors
- Utilizes 2 different sensor technologies
- Precise and reliable water level detection
- Anti-Foaming Energy Conservation (AFEC) System: drains water when foam is detected

#### \*All Silicone Piping

- Resistant to higher water temperatures
- Suitable for all water types including DI and RO (Consult factory for Ultrapure water)

\* Alternate piping available





#### SD Card

- Event history log
- Firmware upgrade

#### SSR with **External Heat Sink**

- No cooling fan required
- Reduces noise level

#### **Ethernet Module (optional)**

- BACnet IP or Modbus IP
- Local and remote web services

**BACnet MS/TP and** Modbus Module (optional)

Disconnect switch

- No copper piping

#### Manual Drain

Functions even without power

#### **Quick Connect Water Inlet**

No tools required

#### **Integrated, Multi-Platform Controller**

The SKE4 controller is configured specifically for your SKE4 Steam Humidifier.

· User-friendly, menu-driven interface on a 128 x 64 LCD with 8 function buttons for faster configuration and operation

Power drain pump

- User rights management system allows for menu to display only functions available to the type of user logged in: End User, Service Technician, Installer or Integrator
- Quick Config menu allows for faster and easier installation, by displaying only the most commonly used functions and configurations
- Independent scheduling system for unit operation and drain cycle configurable via the menu or the BACnet communication interface
- In-field firmware upgradeable via SD card, USB or BACnet
- Simple viewing and exporting of trending log and alarm log

#### **Optional features:**

- The selectable BACnet MS/TP or Modbus menus allow access to over 75 objects/ registers for integration with a BMS and IoT (Internet of Things)
- Ethernet module
- BACnet IP or Modbus IP
- Web services make it possible to perform humidifier configurations, remote diagnostics and many more functions from any location









## **Options**

#### **Steam Distribution Systems**

For duct distribution installation, the SKE4 requires either a Multi-Steam, S.A.M. or S.A.M.E2 as a steam distribution system to disperse steam.

For fan distribution installation, the SKE4 can supply steam directly with an SDU (Steam distribution unit) into the room without a duct network or for a localized area.



For absorption distance of less than 3' (914mm)



For absorption distance of less than 5' (1500mm)



For Models SKE4-N02 to SKE4-N30

#### X-Stream<sup>™</sup> Technology

- High efficiency insulated steam distributor (channel and header) with steam ejector eyelets
- Double wall 304 stainless steel with encapsulated Armacell UT/ Solaflex™ foam insulation
- Specially engineered 304 stainless steel eyelets prevent condensate ejection on start up and any modulating humidity demand
- · Significant reduction in wasted energy
- · Reduces airstream heat gain and generated condensate

Multi-Steam™ HD

#### **Outdoor Enclosure**

- Fully insulated and constructed from heavy duty steel
- · Stainless steel bottom drip pan
- Zinc primer and polyurethane powder coating for resistance against scratches and corrosion on the exterior and interior surfaces
- Built-in anti-freeze and overheat protection
- Easy Installation on a roof curb or stand
- Connection can be made from side or bottom of unit for flexibility in any configuration



# Specifications

## **Output and Power Consumption**

	Steam	Consumption									Steam Output		
Model	Capacity lb/hr [kg/ hr]	Power (kW)	120/1	240/1	208/1	Ampe	erage 480/1	480/3	600/1	600/3	Qty	Diameter inches [mm]	Space Distribution Unit (SDU)
SKE4-N02	6 [2.7]	2	17	8.5	10	-	4.5	-	3.5	-	1	1 3/8 [35]	SDU4-1
SKE4-N04	12 [5.5]	4	-	17	19	11.5	8.5	5	7	4	1	1 3/8 [35]	SDU4-1
SKE4-N06	18 [8]	6	-	26	30	16.5	13	7.2	10.5	6	1	1 <sup>3</sup> / <sub>8</sub> [35]	SDU4-1
SKE4-N10	30 [14]	10	-	-	-	28	-	12	-	10	1	1 <sup>3</sup> / <sub>8</sub> [35]	SDU4-2
SKE4-N14	40 [19]	13.5	-	-	-	38	-	16.5	-	13.5	1	1 <sup>3</sup> / <sub>8</sub> [35]	SDU4-2
SKE4-N16	48 [21.8]	16	-	-	-	45	-	-	-	16	1	2 [51]	SDU4-3
SKE4-N20	60 [28]	20	-	-	-	-	-	25	-	20	1	2 [51]	SDU4-3
SKE4-N30	90 [41]	30	-	-	-	-	-	36	-	30	1	2 [51]	SDU4-3
SKE4-N20 L	60 [28]	20	-	-	-	56	-	-	-	-	1	3 [76]	-
SKE4-N40	120 [56]	40	-	-	-	-	-	50	-	40	1	3 [76]	-
SKE4-N50	150 [68]	50	-	-	-	-	-	60	-	50	1	3 [76]	-
SKE4-N60	180 [82]	60	-	-	-	-	-	72	-	60	1	3 [76]	-
SKE4-N30X	90 [41]	30	-	-	-	83.4	-	-	-	-	1	3 [76]	-
SKE4-N40X	120 [56]	40	-	-	-	111	-	-	-	-	1	3 [76]	-
SKE4-N70	210 [95]	70	-	-	-	-	-	84	-	70	1	3 [76]	-
SKE4-N80	240 [108]	80	-	-	-	-	-	96	-	81	2	3 [76]	-
SKE4-N90	270 [122]	90	-	-	-	-	-	109	-	91	2	3 [76]	-
SKE4-N100	300 [136]	100	-	-	-	-	-	120	-	96	2	3 [76]	-

Note: Designate the letter M for modulationg units (i.e.: SKE4-N20M)

#### **SKE4 Series**





OSHPD



SKE4-N02 SKE4-N04 SKE4-N06



SKE4-N10 SKE4-N14 SKE4-N16 SKE4-N20 SKE4-N30



SKE4-N20L SKE4-N40 SKE4-N50 SKE4-N60

neptronic.com



SKE4-N30X SKE4-N40X SKE4-N70 SKE4-N80 SKE4-N90 SKE4-N100



## Specify your SKE4 online

Humidifer System Design and Specification Web Application

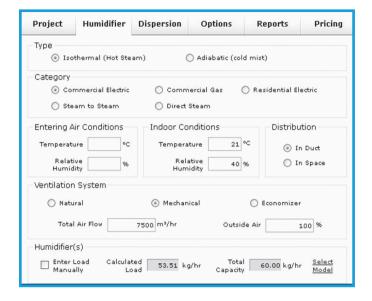
Ready to specify your Humidifier? Neptronic has developed a web application that saves you time when sizing and specifying Neptronic commercial, industrial or residential humidifiers.





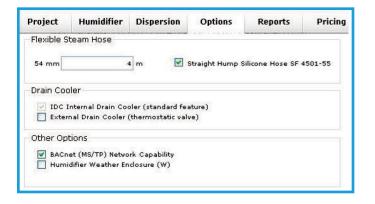
#### **Features**

- Automatic humidification load calculation
- · Web based
- · Selection specific report generator
- · Only options related to your selections appear
- · Manage users, clients, job sites and humidifier specs
- History log



## Easy to Use

Go to neptronic.com, select Humidisoft and log in. Enter design requirements and Humidisoft automatically calculates the humidification load and adjusts available options based on your selections. When done, print a complete schedule, CSI and/or submittal report at the click of a button.



## **Humidifier Product Line**



- · Capacities from 6 300 lb/hr
- · Remove chamber easily, without tools
- · Outdoor unit available



- Airflow up to 6000 CFM
- ECM fan with variable output
- · Compact, quiet and standalone



- Free cooling up to 22°F (12°C)
- · Custom design to fit your application
- Hygienic operation with silver ion dosing system



- · Capacities from 110 810 lb/hr
- Modular design
- · Outdoor unit available



- · Scale management system for easy maintenance
- Insulated external panels



#### Residential

- Capacities from 4.5 12 lb/hr
- Permanent cleanable chamber
- · Reliable siphon drain



High Pressure Atomizer

- · Capacities up to 4638 lb/hr
- Up to 3 zones
- · Installation in-duct or in-space



Direct Steam

- · Capacities from 5 1650 lb/hr
- Jacketed or Multi-Steam™ SD/HD
- · Unique electronic steam controller
- Optional pressurized condensate return (PCR) system



Steam Distribution

- Multi-Steam™ SD/HD distribution
  S.A.M. & S.A.M.E2 wands
- SDU (Space distribution unit)

neptronic.com

